KENWOOD

Trunked Compact Mobile Radios (800/900 MHz)

TK-980/981



- **TRUNKED OR CONVENTIONAL SYSTEMS**
- 32 SYSTEMS/250 GROUPS (TRUNKED SYSTEM)
- MAX. 600 CHANNELS (TRUNKED SYSTEM)
- MIL-STD 810 C/D/E
- **DIE-CAST CHASSIS**
- **HIGH-OUTPUT SPEAKER**
- **MULTIPLE SCAN FUNCTIONS**

- 12 CHARACTER DOT MATRIX LCD
- **TELEPHONE DIALING FEATURES**
- CODED SQUELCH (QT/DQT)
- SECURITY FEATURES
- **FLASH MEMORY ADVANTAGE**
- FleetSync[™] ALPHANUMERIC TWO-WAY PAGING
- DATA-READY CONNECTION PORT

TK-980/981 Maximized Performance

As the requirements for users of trunking systems increase, Kenwood is there to meet the challenge with its new TK-980/981 compact mobile radios. Trunked mode operation with conventional and LTR™ systems at 800/900 MHz, along with built-in FleetSync™ capability for alphanumeric two-way paging and other

features put these models at the top of their class. The TK-980/981 mobiles allow you to stay productive with the outstanding performance and versatility that only Kenwood can deliver.

LTR is a registered trademark of Transcrypt, International.





A New Level of Functionality

VERSATILITY

TRUNKED MODE WITH CONVENTIONAL AND LTR™ SYSTEMS

Kenwood's new TK-980/981 models allow programming for conventional and LTR™ systems operation with features such as fixed priority/block decode ID codes, free system ringback for telephone interconnect operation, transmit inhibit and transpond function.

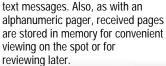
LARGE CHANNEL CAPACITY

In Trunked System, the 32 system and 250-group maximum memory capacity and 600-channel capability can meet all your site requirements now and in the future. Each programmed system can be either set for either conventional or LTR[™] trunking operation.

¹ System and group memory capacity varies depending on the total number of systems, groups and repeater channels per system.

FleetSync™ ALPHANUMERIC TWO-WAY PAGING

The FleetSync[™] basic alphanumeric two-way messaging provides the built-in capability of Selective Calling with Caller ID, Digital ANI, Emergency ANI & Emergency Calling features, Radio Stun & Resurrect and Status Messaging (send and receive radio pre-stored status messages). Optional features include creation of custom alphanumeric

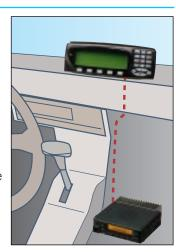


DATA-READY CONNECTION PORT

The TK-980/981 mobiles have a data connection port for versatile use with external mobile data terminals, PCmodems (requires KCT-19 option), or AVL units.

PROGRAMMABLE FUNCTION KEYS (PF KEYS)

Each key is programmable for virtually any radio feature allowing fully customized user settings. Streamline everyday operation with simple feature sets to meet basic needs and reduce training time. Sophisticated feature sets can be programmed for supervisory personnel or special applications.



FLASH MEMORY ADVANTAGE

Inclusion of flash memory permits updates, advanced feature sets and system architectural changes to be made electronically without ever opening the unit. Providing for faster changes by the system operator and




in Trunked Systems.



Performance

HIGH-QUALITY AUDIO OUTPUT

The TK-980/981 is equipped with an extra-large 2.25-inch speaker element and delivers 4W audio power for excellent clarity, even in industrial settings with high-levels of background noise.



COMPACT VERSATILE MOUNTING

Lightweight and compact in size, these units facilitate easy mounting even in the tight or awkward positions of today's vehicles. The front panel can be inverted for correct viewing while leaving the built-in speaker facing away from the mounting surface.

COMPANDED AUDIO (TK-981)

The compandor noise-reduction feature increases the audio clarity of narrow bandwidth systems and is programmable to function per channel. Voice intelligence components are amplified and compressed at the transmit end then re-expanded on the

receive end to reproduce the original audio signal.

STRENGTH & DURABILITY

MIL-STD 810C/D/E ENVIRONMENTAL TESTS

Designed according to Kenwood's stringent operation tests for technical and industrial standards, the TK-980/981 also meets or exceeds a full range of tough U.S. Department of Defense MIL-STD 810 C, D & E environmental standards in several categories.

DIE-CAST CHASSIS

The lightweight aluminum die-cast chassis contributes to the TK-980/981 unit's exceptional strength and provides for natural heat dissipation. Interlocking metal covers and seals lockout moisture and dust.



INTUITIVE USER INTERFACE

DOT MATRIX LCD DISPLAY

The unit's high-resolution dot matrix liquid crystal display provides a simple, easy-to-read interface and is recessed for protection. The main display line has twelve alphanumeric characters for system/group/channel name aliases, operational/status indications and FleetSync™ features. A three-character subline can be programmed for channel or group number. The seven icons provide easy-to-remember feature and status indications in all modes of operation. Nighttime operation is facilitated with backlighting of the LCD panel and operation keys.

DUAL COLOR TRI-STATE LED INDICATOR

The dual color tri-state LED provides the user with a visual indicator that clearly distinguishes between transmission (red), reception (green) and decode alert for DTMF and Two-tone selective calling (flashing orange).

MULTIPLE SCANNING FUNCTIONS

Trunked Mode operation offers system and group scan permitting monitoring for calls on multiple systems and talk groups. The systems can have a user or fixed add/delete status while groups are fixed add/delete. Priority scanning is available for Trunked Mode operation only within programmed conventional systems. Conventional Mode operation permits single priority scanning within a single group-multiple channel or multi-group configured radio. Talk Back scan permits users to respond immediately to calls regardless of the preprogrammed or selected scan revert channels (conventional mode).

DTMF SIGNALING & DIALING FEATURES

DTMF PTT ID provides a built-in ANI for public service, business and industrial applications ². The manual DTMF operation with the optional KMC-28A keypad microphone permits DTMF controlled applications such as selective calling, system access, remote control and access to the radio's automatic dialing features such as the auto-dial memory for telephone interconnect and/or integrated Radio-PABX systems.

2DTMF PTT ID is available in Conventional or Trunked Systems; DTMF PTT ID does not have an emergency ANI feature nor does it operate in conjunction with any of the emergency key or emergency calling features.

PUBLIC ADDRESS & HORN ALERT

Public Address (PA) and Horn Alert (HA) capability is available with the optional KAP-1 unit. The PA function outputs mic audio through the radio's external speaker or can feed a more powerful external public address amplifier. The Horn Alert function can be used to trigger a vehicle horn/light.

SECURITY

ENCRYPTION CONTROL

Encryption control provides secure voice communications for law enforcement or private security. An internal port permits addition of optional modules for user-defined voice scrambling from low-level inversion to high-level encryption types. The radio's programming also provides both automatic and manual control for clear and coded modes.

PASSWORD-PROTECTED PROGRAMMING AND CLONING

Cloning for duplication of radios in the field is enabled via a simple interface cable, without the use of a PC or special test jigs. A secure password can be programmed to prevent cloning of a lost or stolen portable for users who do not require cloning capability. Additionally, all radios can have the programming password(s) protected to prevent unauthorized program information extraction and duplication in case of theft or loss.

RADIO LOCK PASSWORD

Preventing unauthorized use of stolen radios, this feature requires an access code to be entered every time the radio is powered up. The password can be selected with up to a maximum of 6 digits and can be easily field programmed or modified by an authorized user (requires optional KMC-28A keypad microphone).

EMBEDDED MESSAGE

The radio's flash memory can store an electronic message containing owner identification, property I.D. numbers, user and department names, service records, etc. Making a unit electronically identifiable even if external labels, markings or factory serial numbers have been removed

DEAD BEAT DISABLE (D.B.D)

Useful when functions of the radio need to be rendered unusable, reception of a pre-determined DTMF signal can either disable the unit's signal transmission, or prohibit signal transmission, while muting signal reception volume.

OTHER FEATURES

- A NPSPAC-compatible model is also available (option)
- BUILT-IN QT, DQT, DTMF
- BUSY CHANNEL LOCKOUT
- TIME OUT TIMER
- MINIMUM VOLUME
- KEY LOCK

Options



Not all accessories may be available. Please contact your dealer for details.

Specifications

	TK-980	TK-981			
GENERAL					
Frequency range Type 1 (RX) Type 2 (TX) Type 3 (Talk Around)	851 ~ 870 MHz 806 ~ 825 MHz 851 ~ 870 MHz	935 ~ 941 MHz 896 ~ 902 MHz 935 ~ 941 MHz			
Systems	Max. 32				
Groups	Max. 250				
Channels	Max. 600				
Channel spacing	25 kHz	12.5 kHz			
PLL step	12.5 kHz	12.5 kHz			
Operating voltage	13.6 V DC ± 15 %				
Current drain Standby Receive Transmit	Less than 0.4 A Less than 1.0 A Less than 7.0 A				
Duty cycle	Transmit: 20 %				
Operating temperature range	-22° F ~ +140° F (-30° C ~ +60° C)				
Frequency stability	±0.00015% (-22° F ~ +140° F)				
Antenna impedance	50 Ω				
Dimensions (W x H x D)	5-1/2 x 1-1/2 x 5-3/4 in. (140 x 40 x 145 mm)				
Weight (net)	2.07 lbs. (940 g)				
FCC ID	ALH2456110	ALH2457110			
FCC compliance	FCC part 90 FCC part 90				
IC certification	282195546A	282195545A			

	TK-980	TK-981	
RECEIVER (Measurements n	nade per EIA/TIA-603)	•	
Sensitivity (12 dB SINAD)	0.25 μV		
Selectivity*	75 dB	68 dB	
Intermodulation distortion*	70 dB	65 dB	
Spurious response*	80 dB		
Channel frequency spread	19 MHz	6 MHz	
Audio output	4 W with less than 5% distortion		
TRANSMITTER (Measureme	ents made per EIA/TIA-603)		
RF power output	15 W		
Spurious response	60 dB		
Modulation	16KØF3E	11KØF3E	
FM noise	45 dB	40 dB	
Audio distortion	Less than 3%	Less than 5%	
Microphone impedance	Low impedance		
Channel frequency spread	64 MHz	45 MHz	

^{*} Typical specifications

Kenwood reserves the right to change specifications and features without prior notice. Measurements listed for the TK-981 model are tentative.

These devices have not been approved by the Federal Communications Commission. These devices are not, and may not be, offered for sale or lease, or sold or leased until the approval of the FCC has been obtained.

Applicable MIL-STD

Standard	MIL 810C Methods/Procedures	MIL 810D Methods/Procedures	MIL 810E Methods/Procedures
Dust	510.1/Procedure I	510.2/Procedure I	510.3/Procedure I
Vibration	514.2/Procedure VIII, X	514.3/Procedure I	514.4/Procedure I
Shock	516.2/Procedure I, II, V	516.3/Procedure I, IV	516.4/Procedure I, IV



KENWOOD CORPORATION

14-6, 1-chome, Dogenzaka, Shibuya-ku, Tokyo 150-8501, Japan

KENWOOD COMMUNICATIONS CORPORATION

P.O. BOX 22745, 2201 East Dominguez St., Long Beach, CA 90801-5745, U.S.A.

KENWOOD ELECTRONICS CANADA INC.

6070 Kestrel Road, Mississauga, Ontario, Canada L5T 1S8